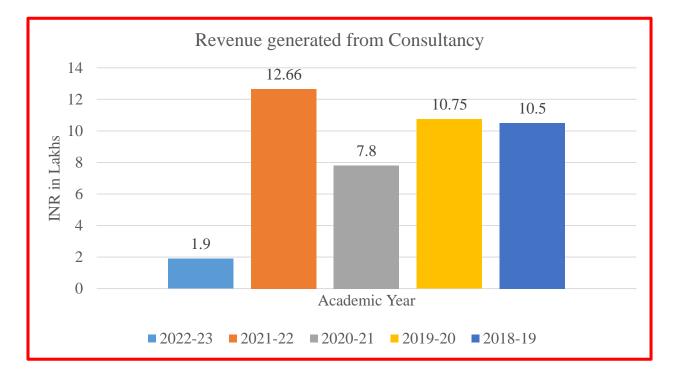


3.5 Consultancy **3.5.1** Revenue generated from consultancy and corporate training during the last five years (INR in Lakhs)

3.5.1 Amount Generated from consultancy and corporate training year wise during five years (INR in Lakhs)

Year	2022-23	2021-22	2020-21	2019-20	2018-19
INR in Lakhs	1.90	12.66	7.80	10.75	10.50
Total			43.61		





Milling of Engineering and Technology (MIT: SHERIGUDA-SO1 510, Conv. Tham(M), R.R.Dist.

SRI INDU COLLEGE OF ENGINEERING AND TECHNOLOGY

CONSULTANCY SERVICES

	Department		Project			
Name of the faculty		Project Title	Type Research/ Consultancy	Funding Agency	Amount	A.Y
Dr.P.Mahesh Kumar	EEE	Water Float Solar Power Panels with Sun Position Tracking	Consultancy	Elpronet	1,90,000	2022-23
Dr.T.Kumaresan Dr.S.R.Mugnthan	CSE	Plockshoin based Cartificate Consultancy		MANAC Infotech (P), Ltd	6,00,000	2021-22
Dr.S.R.Mugunthan Dr.C.Kotteeswaran	CSE	Virtual Tourist Guide Training System based on Virtual Reality Technology	Consultancy	MANAC Infotech (P), Ltd		
Dr.P.Mukunthan	ECE	Technovision based Automatic Touchless Hand Sanitizer Machine with Body Temperature detection		BHAS Engineering Works	65,000	2021-22
Dr.P.Epsiba	ECE	An Automatic Machine Learning- Based Framework for 3D Neurite Image Segmentation	Consultancy	Signals And solutions	50,000	2021-22
Dr.G.Suresh	ECE	IOT BASED AUTOMATIC PRODUCTION MONITORING, ERROR DETECTION, TESTING AND CORRECTION	Consultancy	VDL Auto Products	1.50,000	2020-21
Dr.P.Epsiba	ECE	An Automatic Appliances control for Smart home & office Management		JERS Industries	2,00,000	2020-21
Dr.N.C.Sendhil kumar	ECE	An Intelligent Low Power Wireless based Hand Hygiene Recording and Reminding system for Hospital Environments	Consultancy	VeeEee Technologies Solution Pvt. Ltd	1.80,000	2020-21
Dr.G.Suresh	ECE	Early detection and segmentation of White Spot Syndrome Virus in Shrimp production using Curvelet and Tensor Decomposition Principle		Signals And solutions	2.50,000	2020-21
E.Parasuramu	ECE	DETECTION OF SPY CAMERAS (HIDDEN CAMERAS) USING MOBILE APPLICATION		TLC GROUP	1,00,000	2019-20
E.Parasuramu	ECE	IOT Based Smart Agricultural Information Retrieval System Using BigData Computing Framework On Cloud Platform		ADM India(P).Ltd	2,00,000	2019-20
Dr.G.Suresh	ECE	Consumer Friendly Sensor Based Food Quality Testing and Tracking using MobiAPP		VMTC	75,000	2019-20
Dr.T.Kumaresan Dr.Sadhasivam	CSE	Detection of Cyberbullying on Social Media using Machine Learning		MANAC Infotech (P), Ltd	7,00,00	2019-20
Dr.G.Suresh Mr.E. Parasuramu	ECE	IOT Based Error Detection and Automatic Correction for CNC Component Testing	Consultancy	VDL Auto Products	4,50,000	2018-19
Dr.G.Suresh Dr.N.C.Sendhilkumar	ECE	Virtual Machine Training, Machine Handling and Virtual Component Testing		JERS Industries	6,00,000	2018-19

CONSOLIDATED INCOME & EXPENDITURE FOR THE YEAR ENDED 31.03.2023

EXPENDITURE	Amount	FOR THE YEAR ENDED 31.03.2 INCOME	Amount
Advertisement	58,71,061.00		44,29,42,000.00
Acadmic Exp		Bank Intrest	4,43,041.00
Auditor fee		Admission/Lab & Library Fee	19,38,500.00
Bank charges		Misce Income	1,45,23,525.00
Books & periodicals		Consultancy Services	1,90,000.00
Bus Maintanance exp		Alumni Contribution	6,89,434.00
Computer Maintanance	16,17,640.00		
Conferences	13,65,840.00		
Examination Charges	36,23,373.00		
Electricity Maintanance	8,65,422.00		
ERP/E- Governance	14,58,700.00		
FDP/ Conferences	4,80,750.00		
Lab & Library Maintanance	9,66,245.00		
Genarator Maintenance	8,11,500.00		
Garden Maintenance	26,55,243.00		
Hostel Maintenance	1,38,84,332.00		
Furniture Repair	2,71,500.00		
Internet Maintenance	9,03,265.00		
Insurance	6,41,089.00		
Industrial Training & Visits	41,05,242.00		
Local Conveyence	16,55,964.00		
	26,30,240.00		
Meeting & Functions	2,56,958.00		
Miscellaneous Exp			
Scholarship/Merit Awards O.U. / JNTU / AICTE Fee	22,45,000.00		
	1,75,36,824.00		
Postage	6,36,418.00		
Printing & Stationery exp	77,18,192.00		
Professional fee	11,15,420.00		
Provident Fund Rates & Taxes	3,93,000.00		
	46,52,846.00		
Reserch & Development Activities			
Rent	6,80,000.00		
Repairs & Maintanance exp	1,23,09,534.0		
Staff salaries	29,28,15,168.0		
Staff Welfare	22,25,781.0		
Student Welfare	10,56,000.0		
School/Building Maintanance	4,26,400.0		
Sports & Games	5,86,925.0		
Special Project	12,92,580.0		
Seminars	35,95,652.0		
Security Charges	12,58,400.0		
Training & Placement Exp	1,15,62,096.0		
Technotsav Exp	28,65,952.0		
Telephone Charges	13,65,506.0		
Transport charges	4,85,738.0		
Veichle Maintenance	2,11,577.0		
Water & Electricity charges	18,86,820.0		
Depriciation	1,68,42,426.0	0	
Excess Income Over Exp	1,76,56,576.0	0	
Total	46,07,26,500.0	0	46,07,26,500.0
Total	40,07,20,500.0		40,07,20,300.

1 PRINCIPAL Sri Indu College of Engineering and Technology (Viii): SHERGUDA-501 540, Brahimpatnem(M), R.R.Dist.



2022-23


PARTICULRS	OPENING BAL	BEFORE SEP DEP	AFTER SEP DEP	TOTAL	DEP %	DEPRECIATION	TOTAL		
BLOCK BOARDS	1,320.00	9,850.00	5,500.00	16,670.00	15%	2,088.00	14,582.00		
BOOKS	1,24,17,059.00	17,00,541.00	14,05,942.00	1,55,23,542.00	15%	22,23,085.65	1,33,00,456.35		
BOREWELL	33,948.00			33,948.00	15%	5,092.20	28,855.80		
VEICHLES	1,04,09,045.00	13,51,946.00	6,23,349.00	1,23,84,340.00	15%	18,10,899.83	1,05,73,440.18		
COOLER	6,969.00		-	6,969.00	15%	1,045.35	5,923.65		
COMPUTERS	89,80,131.00	9,72,800.00	5,75,850.00	1,05,28,781.00	40%	15,36,128.40	89,92,652.60		
DIGITAL COPIER	1,96,969.00			1,96,969.00	15%	29,545.35	1,67,423.65		
ELECTRICAL FITTINGS	15,89,476.00	(#)	92,100.00	16,81,576.00	15%	2,45,328.90	14,36,247.10		
ELECTRICAL & ELCTRONICS LAB	4,94,250.00	-	-	4,94,250.00	15%	74,137.50	4,20,112.50		
FURNITURE	58,25,303.00	2,56,810.00	3,56,425.00	64,38,538.00	10%	9,39,048.83	54,99,489.18		
OFFICE EQUIPMENT	4,34,132.00	56,250.00	28,900.00	5,19,282.00	15%	75,724.80	4,43,557.20		
SPORTS EQUIPMENT	74,404.00	88,590.00	2,02,650.00	3,65,644.00	15%	39,647.85	3,25,996.15		
SCIENTIFIC EQUIPMENTS	1,75,257.00	-	-	1,75,257.00	15%	26,288.55	1,48,968.45		
SHEDS	595.00	-	÷.	595.00	15%	89.25	505.75		
MATERIAL TOYS	9,142.00			9,142.00	15%	1,371.30	7,770.70		
MOBILE ELECTRONIC PHONES	64,067.00			64,067.00	15%	9,610.05	54,456.95		
MP BOARDS	30,280.00	-		30,280.00	15%	4,542.00	25,738.00		
TV'S	94,856.00		-	94,856.00	15%	14,228.40	80,627.60		
UPS	2,25,773.00			2,25,773.00	15%	33,865.95	1,91,907.05		
PROJECTOR AND PRINTER	4,39,844.00	it in the second second	1	4,39,844.00	15%	65,976.60	3,73,867.40		
GENARATOR	3,19,077.00	9,07.9 CO		3,19,077.00	15%	47,861.55	2,71,215.45		
WATER COOLER	1,12,702.00	2,507.00		1,12,702.00	15%	16,905.30	95,796.70		
WATER PLANT	5,91,899.00	a la company and a la company a l	Ser and the second	5,91,899.00	15%	88,784.85	5,03,114.15		
BIO TECH LAB	1,31,133.00	649.00 march 1	1.5	1,31,133.00	15%	19,669.95	1,11,463.05		
ELECTRONIC LAB EQUIPMENT	96,79,416.00	0, 100 3,30,556.00	8,50,458.00 -	1,08,60,430.00	15%	15,65,280.15	92,95,149.85		
AGRILCULTRAL LAND	14,905.00	a.D.S.23		14,905.00			14,905.00		
BUILDINGS 1,00,73,142.00 1.04,0	10,82,06,190.00,	1,06,59,142.00	1,04,49,120.00	12,93,14,452.00	10%	1,86,13,483.80	11,07,00,968.20		
LAND IBRAHIMPATNAM	30,72,432.00	2,432.60		30,72,432.00			30,72,432.00		
	16,36,30,574.00	1,54,16,635.00	1,45,84,794.00	19,36,32,003.00	1	2,74,89,730.35	16,61,57,622.65		



-ooh Sri Indu College of Engineering and Technology (Vill): SHERIGUDA-501 510, Ibrahimpatnem(M), R.R.Dist.

EXPENDITURE	Amount	INCOME	Amount		
Advertisement		Fees Collection	36,25,39		
Acadmic Exp		Intrest on F.D's		,562.00	
Auditor fee		Bank Intrest		,164.0	
Bank charges		Admission/Lab & Library Fee		,700.00	
Books & periodicals		Misce Income	1,17,43		
Bus Maintanance exp		Consultancy Services		,500.00	
Computer Maintanance		Alumni Contribution		,000.00	
Conferences	7,43,410.00			1000.01	
Examination Charges	18,05,080.00		-	÷h.	
Electricity Maintanance	9,72,351.00				
ERP/E- Governance	13,40,000.00			1	
FDP/ Conferences	5,15,500.00				
Lab & Library Maintanance	18,73,264.00				
Genarator Maintenance	75,208.00				
Garden Maintenance	45,70,086.00				
Hostel Maintenance	1,13,77,645.00				
Furniture Repair	63,63,000.00				
Internet Maintenance	12,30,398.00		· · · · · · · · · · · · · · · · · · ·		
Insurance	8,88,663.00		***		
Industrial Training & Visits	29,87,840.00				
Local Conveyence	18,44,131.00		1.4		
Meeting & Functions	43,58,922.00			- tit-	
Miscellaneous Exp					
0.U. / JNTU / AICTE Fee	3,97,171.00	The second se			
Postage	1,41,28,121.00			11	
Printing & Stationery exp	5,01,550.00				
	47,97,172.00				
Professional fee	8,52,220.00				
Provident Fund	8,57,565.00			- 1	
Rates & Taxes	23,57,445.00				
Reserch & Development Activities	29,94,941.00			1	
Rent	4,80,000.00		* · · · · · · · · · · · · · · · · · · ·		
Repairs & Maintanance exp	86,33,426.00		· · · · · · · · ·		
Staff salaries	24,88,09,489.00			1.140	
Staff Welfare	2,10,996.00		•		
Student Welfare	9,87,568.00				
Building Maintanance	28,32,562.00				
Sports & Games	5,67,950.00				
Special Project	84,970.00			-	
Seminars	29,53,600.00				
Security Charges	11,30,000.00		** **		
Training & Placement Exp	84,73,926.00				
Technotsav Exp	19,33,950.00			- li	
Telephone Charges	7,33,890.00			1	
Transport charges	3,05,205.00			117 1	
Water & Electricity charges	15,96,695.00				
Depriciation	1,54,92,826.00)			
Excess Income Over Exp	1,64,05,871.00)			

As per our report of even date attached





PRINCIPAL du College of Bagineering and Technology (VIII): SHERIGUDA-501 540, sin Ibrahimpatnem(M), R.R.Dist

1.2

			2021-22				
PARTICULRS	OPENING BAL	BEFORE SEP DEP	AFTER SEP DEP	TOTAL	DEP %	DEPRECIATION	TOTAL
BLOCK BOARDS	1,553.00			4.553.00	1	to branching to branching	
BOOKS	1,08,68,192.00	21 50 050 00	1152 051 00	1,553.00	15%	232.95	1,320.05
BOREWELL		21,58,960.00	14,52,951.00	1,44,80,103.00	15%	20,63,044.13	1,24,17,058.88
VEICHLES	39,939.00			39,939.00	15%	5,990.85	33,948.15
COOLER	1,22,45,935.00		-	1,22,45,935.00	15%	18,36,890.25	1,04,09,044.75
	8,199.00			8,199.00	15%	1,229.85	6,969.15
COMPUTERS	1,04,61,570.00	-	94,915.00	1,05,56,485.00	40%	15,76,354.13	89,80,130.88
DIGITAL COPIER	2,31,728.00			2,31,728.00	15%	34,759.20	1,96,968.80
ELECTRICAL FITTINGS	18,69,972.00			18,69,972.00	15%	2,80,495.80	15,89,476.20
ELECTRICAL & ELCTRONICS LAB	5,81,471.00			5,81,471.00	15%	87,220.65	4,94,250.35
FURNITURE	56,75,504.00	6,50,000.00	4,85,000.00	68,10,504.00	10%	9,85,200.60	58,25,303.40
OFFICE EQUIPMENT	4,32,014.00	50,000.00	26,400.00	5,08,414.00	15%	74,282.10	4,34,131.90
SPORTS EQUIPMENT	87,534.00	-		87,534.00	15%	13,130.10	74,403.90
SCIENTIFIC EQUIPMENTS	2,06,185.00	-		2,06,185.00	15%	30,927.75	1,75,257.25
SHEDS	700.00	-		700.00	15%	105.00	595.00
MATERIAL TOYS	10,755.00			10,755.00	15%	1,613.25	9,141.75
MOBILE ELECTRONIC PHONES	52,520.00	1.5	21,000.00	73,520.00	15%	9,453.00	64,067.00
MP BOARDS	35,624.00		- 1	35,624.00	15%	5,343.60	30,280.40
TV'S	1,03,325.00		7,600.00	1,10,925.00	15%	16,068.75	94,856.25
UPS	2,65,615.00	-		2,65,615.00	15%	39,842.25	2,25,772.75
PROJECTOR AND PRINTER	4,85,360.00		29,500.00	5,14,860.00	15%	75,016.50	4,39,843.50
GENARATOR	3,75,385.00	1 1 2 1 1 1 1 1 1 1 1 1 1 1 1 1 1 1 1 1		3,75,385.00	15%	56,307.75	3,19,077.25
WATER COOLER	1,32,590.00	ant sector V anna		1,32,590.00	15%	19,888.50	1,12,701.50
WATER PLANT	5,78,984.00	82,000.00	32,500.00	6,93,484.00	15%	1,01,585.10	5,91,898.90
BIO TECH LAB	1,54,274.00	53, Con 2	1.5	1,54,274.00	15%	23,141.10	1,31,132.90
ELECTRONIC LAB EQUIPMENT	1,00,27,651.00	2,80,466.00	9,91,910.00	1,13,00,027.00	15%	16,20,610.80	96,79,416.20
AGRILCULTRAL LAND	14,905.00	Law new law		14,905.00	1 2010	10,20,010.00	14,905.00
BUILDINGS5 90,529.00	10,29,69,883.00	1,26,90,529.00	1,06,97,124.00	12,63,57,536.00	10%	1,81,51,346.10	10,82,06,189.90
LAND IBRAHIMPATNAM	30,72,432.00			30,72,432.00	1070	1,01,51,540.10	30,72,432.00
/ 15,05 1,59 (1,955.00 - 1739,39	16,09,89,799.00	40,65-1,59,11,955.00	1,38,38,900.00	19,07,40,654.00		2,71,10,080.05	16,36,30,573.95

2021-22

As per our report of even date attached

For M. Thirumata Raju & G Charterted Accountant Firm Rot No: 0139255 M. NO: 2 230625 (CA.M. Thirumala Ral Proprietor Membership No.: 230625 ered / Place: Hyderabad



PRINCIPAL Sri Indu Coll Empheering and Technology (VIII): SHERIGUDA-501 540, Ibrahimpatnem(M), R.R.Dist.

EXPENDITURE	Amount	THE YEAR ENDED 31.03.2021 INCOME	Amount
Advertisement	54.39.229.00	Fees Collection	35,35,72,766.00
Bank charges		Bank Interest	8,44,570.00
Books & periodicals	4.68,900.00	Admission /Lab & Library Fee	49,19,300.00
Bus Maintanance exp		Maintanance Fees / Bus fee	34,10,500.00
Computer Maintanance	the second	Miscellianeous Income	1,13,06,774.00
Conferences	6,18,910.00		84,44,000.0
Examination Charges		Consultancy Services	7,80,000.0
Electricity Maintanance		Alumini Contribution	2,70,500.0
ERP/E- Governance	16,78,000.00		
FDP/ Conferences	2,38,000.00		and a second
Lab & Libreary Maintanance	1,09,030.00		A CONTRACTOR OF
Genarator Maintenance	2,58,910.00		
Garden Maintenance	24,71,870.00		No.
Hostel Maintenance	1,17,34,400.00		
Furniture Repair	5,68,962.00		
Internet Maintenance	5,76,698.00		
Insurance	3,48,094.00		
Industrial Training & Visits	24,80,400.00		
Local Conveyence	13,16,750.00		
Meeting & Functions	26,78,190.00		
Miscellaneous Exp	12,67,039.00		
O.U. / INTU / AICTE Fee	1,33,17,394.00		
Postage	4,89,400.00		
Printing & Stationery exp	45,50,905.00		
Professional fee	5,90,070.00		
Provident Fund	3,45,000.00		
Rates & Taxes	23,07,207.00		· · · · · · · · · · · · · · · · · · ·
Reserch & Development Activities	28,40,500.00		and an and a second
Rent	3,40,000.00		· · · · · · · · · · ·
Repairs & Maintanance exp	73,71,961.00		
Staff salaries	24,77,70,408.00		
Staff Welfare	79,800.00		
Student Welfare	1,56,400.00		
Sports & Games	3,79,200.00		a
Special Project	3,88,650.00		
Seminars	28,94,500.00		
Training & Placement Exp	86,42,620.00		
Technotsav Exp	18,45,860.00		(5 x -) + + + + + + + + + + + + + + + + + +
Telephone Charges	5,68,940.00		P. C.
Transport charges	2,45,860.00		
Water & Electricity charges	10,28,224.00		
Depriciation	1,46,18,331.00		
Depression	1,+0,10,001.00	×	
Excess Income Over Exp	2,97,29,734.00	0	
Estead meanine ever E . P	E,77,E7,701.01		
Total	38,35,48,410.0	0	38,35,48,410.

As per our report of even date attached

For M. Thirumala Raju & Contril RUMA Charterted Accountant Firm Roy No: 0139255 (CA.M. Thirumala Raju Proprietor Membership No: 230625 Place: Hyderabad

PRINCIPAL

Sri Indu College of Engineering and Technology (Vill): SHERIGUDA-501 540, Ibrahimpatnem(M), R.R.Dist.



419

1.11.1

1

1

PARTICULRS	OPENING BAL	BEFORE SEP DEP	AFTER SEP DEP	TOTAL	DEP %	DEPRECIATION	TOTAL
r anneo Erio	or clinico bric	DEFORESEFE	A TEN SET DET	101112		DEFILECIATION	TOTAL
BLOCK BOARDS	1,828.00			1,828.00	15%	274.20	1,553.80
BOOKS	94,63,439.00	18,58,282.00	13,45,654.00	1,26,67,375.00	15%	17,99,182.20	1,08,68,192.80
BOREWELL	46,987.00			46,987.00	15%	7,048.05	39,938.95
VEICHLES	1,44,06,982.00		-	1,44,06,982.00	15%	21,61,047.30	1,22,45,934.70
COOLER	9,646.00	1.0	94 - C	9,646.00	15%	1,446.90	8,199.10
COMPUTERS	1,16,90,155.00	-	5,67,500.00	1,22,57,655.00	40%	17,96,085.75	1,04,61,569.25
DIGITAL COPIER	2,72,621.00			2,72,621.00	15%	40,893.15	2,31,727.85
ELECTRICAL FITTINGS	15,44,153.00	3,58,900.00	2,72,840.00	21,75,893.00	15%	3,05,920.95	18,69,972.05
ELECTRICAL & ELCTRONICS LAB	6,84,084.00	-	-	6,84,084.00	15%	1,02,612.60	5,81,471.40
FURNITURE	58,23,534.00	4,40,000.00	3,80,000.00	66,43,534.00	10%	9,68,030.10	56,75,503.90
OFFICE EQUIPMENT	3,76,515.00	78,500.00	48,920.00	5,03,935.00	15%	71,921.25	4,32,013.75
SPORTS EQUIPMENT	1,02,981.00	-	-	1,02,981.00	15%	15,447.15	87,533.85
SCIENTIFIC EQUIPMENTS	2,42,570.00	-	-	2,42,570.00	15%	36,385.50	2,06,184.50
SHEDS	824.00	-		824.00	15%	123.60	700.40
MATERIAL TOYS	12,653.00			12,653.00	15%	1,897.95	10,755.05
MOBILE ELECTRONIC PHONES	61,788.00	-	-	61,788.00	15%	9,268.20	52,519.80
MP BOARDS	41,910.00	a a mananana a	· · · · · ·	41,910.00	15%	6,286.50	35,623.50
TV'S	1,21,559.00			1,21,559.00	15%	18,233.85	1,03,325.15
UPS	3,12,488.00	-	-	3,12,488.00	15%	46,873.20	2,65,614.80
PROJECTOR AND PRINTER	5,71,012.00		-	5,71,012.00	15%	85,651.80	4,85,360.20
GENARATOR	4,41,630.00	1, <u>5</u> -91,01,00 (m.a.,00 (m.a.,00) (m.a.,00 (m.a.,00 (m.a.,00 (m.a.,00) (m.a.,00 (m.a.,00 (m.a.,00 (m.a.,00 (m.a.,00))))))))))))))))))))))))))))))))))	Sultan	4,41,630.00	- 15%	66,244.50	3,75,385.50
WATER COOLER	1,55,989.00	75,989.00	Stratt ALL Double States	1,55,989.00	15%	23,398.35	1,32,590.65
WATER PLANT	4,72,849.00	1,12,000.00	88,500.00	6,73,349.00	15%	94,364.85	5,78,984.15
BIO TECH LAB	1,81,499.00	国際の同時間に		1,81,499.00	15%	27,224.85	1,54,274.15
ELECTRONIC LAB EQUIPMENT	1,03,05,563.00	1,48,695.00	12,34,088.00	1,16,88,346.00	15%	16,60,695.30	1,00,27,650.70
AGRILCULTRAL LAND	14,905.00			14,905.00	radiante de la companya		14,905.00
BUILDINGS	9,84,53,914,00	1,22,38,205.00	96,01,710.00	12,02,93,829.00	10%	1,73,23,946.10	10,29,69,882.90
LAND IBRAHIMPATNAM	30,72,432.00	rejene un latitude -		30,72,432.00	Di Lonsson		30,72,432.00
		Sector - Continent	and the state of the second				

HULLINSTITUTION Engleneita B Engleneita B Sadigad, BP + 23 2010 (FVSEN) * 100 (Charles Construction * 100 (Charles

1,000

2 17 10

They seed and

A THE AL

.

.

15,88,86,510.00 Soort PRINCIPAL An Indu College of Engineering Tshnology (An Autonomous Institution USC) Sheriguda (V), Ibrahimpatnam, R.R. Dis 201510.



1,35,39,212.00

18,76,60,304.00

1,52,34,582.00

D -00 STI Indu College of Busineering and Technology (VIII): SHERIQUDA-501 SLO, Ibrahimpatnem(M), R.R.Dist.

2,66,70,504.15

16,09,89,799.85

		HE YEAR ENDED 31.03.2020	1	
EXPENDITURE	Amount	INCOME	Amount	
Advertisement	46,85,950.00	Fees Collection	34,07,55,80	8.00
Acadmic Exp		Bank Intrest	6,28,90	8:00
Bank charges	48,924.00	Admission/Lab & Library Fee	48,13,40	
Books & periodicals	3,56,866.00	Maintanace Fee/ Bus Fee	75,72,00	
Bus Maintanance exp	98,86,986.00	Miscellianeous Income	66,05,68	
Computer Maintanance	4,25,640.00	Hostel Fee	1,82,72,00	
Examination Charges	96,29,660.00	Consultancy Services	10,75,00	
Electricity Maintanance	3,55,640.00	Alumni Contribution	2,05,50	
ERP/E- Governance	6,32,000.00		2,00,00	0.00
FDP/ Conferences	2,97,500.00			
Lab & Libreary Maintanance	13,56,810.00			
Genarator Maintenance	9,56,920.00			
Garden Maintenance	16,96,880.00		i	
Hostel Maintenance	1,90,86,550.00			
Furniture Repair	18,56,890.00			
Internet Maintenance	4,86,550.00			
Insurance	12,54,673.00			
Industrial Training & Visits	19,58,680.00			
Local Conveyence	24,76,865.00			-
Meeting & Functions	21,58,925.00		<u> </u>	1.
Miscellaneous Exp	1,95,351.00			in the
O.U. / JNTU / AICTE Fee	1,25,36,810.00			in.
Postage	4,86,550.00			11
Printing & Stationery exp	46,85,460.00			11
Professional fee	8,80,000.00			111
Provident Fund	3,45,000.00			1.
Rates & Taxes	13,86,520.00		11 11 11 11 11 11 11 11 11 11 11 11 11	15:
Reserch & Development Activities	22,78,950.00	1		
Rent	3,40,000.00			-1.
Repairs & Maintanance exp	1,18,25,950.00			
Staff salaries	22,42,84,950.00			
Staff Welfare	11,68,980.00			
Student Welfare	3,16,220.00			
Sports & Games	2,46,820.00			
Special Project	18,80,650.00			
Seminars	21,58,980.00		the second se	
Training & Placement Exp	72,57,240.00	· · · · · · · · · · · · · · · · · · ·	······································	
Technotsav Exp	15,85,940.00			
Telephone Charges	9,82,570.00		···· ····· ····	
Transport charges	8,56,400.00	57.51 MA	······	
Water & Electricity charges	14,98,980.00			
Depriciation	1,71,55,837.00			
	1,11,35,057.00		the second s	
Excess Income Over Exp	2 54 00 201 00		÷ 1	8
	2,54,98,381.00			
Total	27.00.20.200.00			
	37,99,28,298.00		37,99,28,298	3.00

As per our report of even date attached

For M. Thirumata Raju & Co THIRUMAL Charterted Accountant Firm Rot No: 0139255 3 2 MA NO: 0 (CA.M. Thirumala Raju) Proprietor Membership No.: 230625 Place: Hyderabad 230625 0 Bred ACC

PRINCIPAL

Sri Insta College of Engineering and Technology (Vill): SHENGUDA-501 540, (Drahimpatnem(M), R.R.Dist



2019-20

PARTICULRS		OPENING BAL	BEFORE SEP DEP	AFTER SEP DEP	TOTAL	DEP %	DEPRECIATION	TOTAL
								TOTAL
BLOCK BOARDS		2,151.00			2,151.00	15%	322.65	1,828.3
BOOKS		75,81,218.00	18,58,910.00	15,56,033.00	1,09,96,161.00	15%	15,32,721.68	94,63,439.33
BOREWELL		55,279.00			55,279.00	15%	8,291.85	46,987.15
VEICHLES		1,69,49,391.00		-	1,69,49,391.00	15%	25,42,408.65	1,44,06,982.35
COOLER		11,349.00	-	-	11,349.00	15%	1,702.35	9,646.65
COMPUTERS		23,81,503.00	3,37,459.00	1,01,39,500.00	1,28,58,462.00	40%	11,68,306.80	1,16,90,155.20
DIGITAL COPIER		3,20,729.00			3,20,729.00	15%	48,109.35	
ELECTRICAL FITTINGS		14,59,878.00	1,91,720.00	1,51,670.00	18,03,268.00	15%	2,59,114.95	2,72,619.65
ELECTRICAL & ELCTRONICS LAB	3	8,04,805.00	-		8,04,805.00	15%	1,20,720.75	15,44,153.05
FURNITURE		55,78,298.00	7,66,660.00	4,65,210.00	68,10,168.00	10%	9,86,634.45	6,84,084.25
OFFICE EQUIPMENT		3,88,208.00	31,800.00	21,090.00	4,41,098.00	15%	64,582.95	58,23,533.55
SPORTS EQUIPMENT		92,100.00	18,650.00	9,560.00	1,20,310.00	15%	17,329.50	3,76,515.05
SCIENTIFIC EQUIPMENTS		2,85,376.00	-	-	2,85,376.00	15%	42,806.40	1,02,980.50
SHEDS		969.00	-	-	969.00	15%	145.35	2,42,569.60 823.65
MATERIAL TOYS		14,886.00			14,886.00	15%	2,232.90	12,653.10
MOBILE ELECTRONIC PHONES		49,399.00	11,540.00	10,800.00	71,739.00	15%	9,950.85	
MP BOARDS		49,306.00		-	49,306.00	15%	7,395.90	61,788.15
TV'S/CC TV CAMARAS		1,43,010.00			1,43,010.00	15%	21,451.50	41,910.10
UPS		3,14,854.00	-	48,500.00	3,63,354.00	15%	50,865.60	1,21,558.50 3,12,488.40
PROJECTOR AND PRINTER	_	6,18,632.00	39,500.00	12,540.00	6,70,672.00	15%	99,660.30	5,71,011.70
GENARATOR		4,71,932.00	27,000.00	18,960.00	5,17,892.00	15%	76,261.80	4,41,630.20
WATER COOLER		1,83,517.00	· · · · ·	1 - 1 - 1 - 1	1,83,517.00	15%	27,527.55	1,55,989.45
WATER PLANT		5,56,293.00	1	100 A 10	5,56,293.00	15%	83,443.95	
BIO TECH LAB		70,729.00	1,42,800.00		2,13,529.00	15%	32,029.35	4,72,849.05
ELECTRONIC LAB EQUIPMENT	- 5,8	1,02,22,955.00	11,59,430.00	6,81,660.00	1,20,64,045.00	15%	17,58,482.25	1,81,499.65
AGRILCULTRAL LAND		14,905.00			14,905.00	10,10	17,50,402.25	1,03,05,562.75
BUILDINGS	44.5	,;;0.00 10,47,55,364:00	62,26,074.00	44,53,720.00	11,54,35,158.00	10%	1,69,81,244.70	14,905.00 9,84,53,913.30
LANDIBRAHIMPATNAM		30,72,432.00			30,72,432.00	10,0	1,03,01,244.70	
					1		and the second s	30,72,432.00
6468.110 H 1,003,11,43.00 H	244 64	15,64,49,468.00	1,08,11,543.00	1,75,69,243.00	18,48,30,254.00	1	2,59,43,744.33	15,88,86,509.68

As per our report of even date attached






6 6 Sri Indu College of Engineering and Technology (VIII): SHEMGUDA-501 540, Ibrahimpatnem(M), R.R.Dist

SRI INDU COLLEGE OF ENGINEERING AND TECHNOLOGY (SPONSORED BY NEW LOYOLA MODEL EDUCATION SOCIETY) SHERIGUDA, IBRAHIMPATNAM INCOME & EXPENDITURE FOR THE YEAR ENDED 31.03.2019

FYPENDITUDE

EXPENDITURE	Amount	THE TEAR ENDED 31.03.2019	
Advertisement		INCOME Fees Collection	Amount
Acadmic Exp v	4 56 960 00	Student Bus Fee	32,82,26,548.0
Auditor fee	85 600 00	Student Hostel Fee	86,94,856.0
Bank charges	42 116 00	Admission (Lab. 2.1.)	1,44,78,940.0
Books & periodicals	348510.00	Admission/Lab & Library Fee	66,94,832.0
Bus Maintanance exp	1'26 84 500.00	Consultancy Services	10,50,000.0
Computer Maintanance	1,26,84,590.00	Misce income	66,36,182.0
Examination Charges	72.95.966.00	Bank Interest	5,79,810.0
Electricity Maintanance	12,03,866.00	Alumni Contribution	2,00,000.0
ERP/E- Governance	4,40,580.00		den de piris
FDP/ Conferences	6,10,000.00		
Lab & Library Maintanance	1,84,250.00		
Genarator Maintenance	18,76,540.00		
Garden Maintenance	9,36,580.00		
Hostel Maintenance	15,98,450.00		
Furniture Repair	1,34,43,453.00		
Internet Maintenance	16,99,540.00		
Vehicles Insurance	5,99,540.00		
Industrial Training & Visits	9,42,862.00		1.1
Staff Conveyence	17,85,920.00		
Meeting & Functions	24,88,960.00		
Miscellaneous Exp	24,92,121.00		
O.U. / JNTU / AICTE Fee	4,00,408.00	17 W.M.	
Postage	1,24,65,721.00	1	
Printing & Stationery exp	5,42,650.00		
Professional fee	42,85,910.00		
Special Project Exp	7,82,000.00		
Provident Fund	18,11,592.00		
Rates & Taxes	6,48,840.00		
	8,46,160.00		
Reserch & Development Activities	16,48,350.00		
	4,40,000.00	- 144 - 144 - 144 - 144 - 144 - 144	
Repairs & Maintanance exp	98,56,840.00		
Staff Welfare	22,12,63,895.00	······	
Student Welfare	9,68,910.00		The second second second
	4,09,790.00		
ports & Games	4,68,940.00		
eminars /	16,98,650.00		
raining & Placement Exp	78,42,140.00		
Cochnotsav Exp	13,58,400.00		and the second second
elephone Charges	18,58,978.00		
ransport charges	6,95,840.00		a contra a
Vater & Electricity charges	14,72,590.00		
Depriciation	1,68,94,520.00	allest	the second second
			the second se
xcess Income Over Exp	2,36,68,936.00		······································
Otal	36,65,61,168.00		36,65.61.168.00





** * * * PRINCIPAL Sri Indu College of Engineering and Technology (VIII): SHENGUDA-501 540, Ibrahimpatnem(M), R.R.Dist. 12.19.2

No. 11

*** e 1.

PARTICULRS	OPENING BAL	BEFORE SEP DEP		TOTAL	IT		
	OF ENTING DAL	DETORE SEP DEP	AFTER SEP DEP	TOTAL	DEP %	DEPRECIATION	TOTAL
BLOCK BOARDS	2,530.00				T T		
BOOKS	57,81,068.00	15,88,940.00	14 22 472 00	2,530.00	15%	379.50	2,150.50
BOREWELL	65,034.00	13,08,940.00	14,23,472.00	87,93,480.00	15%	12,12,261.60	75,81,218.40
VEICHLES	1,31,08,776.00	68,31,684.00		65,034.00	15%	9,755.10	55,278.90
COOLER	13,352.00	08,31,084.00	-	1,99,40,460.00	15%	29,91,069.00	1,69,49,391.00
COMPUTERS	5,89,011.00	1.89.640.00	-	13,352.00	15%	2,002.80	11,349.20
DIGITAL COPIER	3,77,329.00	1,88,640.00	18,60,000.00	26,37,651.00	40%	2,56,147.65	23,81,503.35
ELECTRICAL FITTINGS		1 25 712 00		3,77,329.00	15%	56,599.35	3,20,729.65
ELECTRICAL & ELCTRONICS LAB	14,42,170.00	1,35,713.00	1,28,300.00	17,06,183.00	15%	2,46,304.95	14,59,878.05
FURNITURE	9,46,829.00	-	П.	9,46,829.00	15%	1,42,024.35	8,04,804.65
OFFICE EQUIPMENT	58,32,230.00	4,36,650.00	2,70,000.00	65,38,880.00	10%	9,60,582.00	55,78,298.00
SPORTS EQUIPMENT	3,96,292.00	25,600.00	32,000.00	4,53,892.00	15%	65,683.80	3,88,208.20
SCIENTIFIC EQUIPMENTS	68,247.00	28,680.00	10,500.00	1,07,427.00	15%	15,326.55	92,100.45
SHEDS	3,35,737.00	-	-	3,35,737.00	15%	50,360.55	2,85,376.45
MATERIAL TOYS	1,140.00	-		1,140.00	15%	171.00	969.00
MOBILE ELECTRONIC PHONES	17,513.00			17,513.00	15%	2,626.95	14,886.05
MP BOARDS	58,116.00	-	-	58,116.00	15%	8,717.40	49,398.60
	58,007.00			58,007.00	15%	8,701.05	49,305.95
TV'S/CC TV CAMARAS UPS	1,68,247.00			1,68,247.00	15%	25,237.05	1,43,009.95
CARL ALCOLOGY	3,70,416.00	-	171	3,70,416.00	15%	55,562.40	3,14,853.60
PROJECTOR AND PRINTER	6,85,340.00	10,250.00	29,600.00	7,25,190.00	15%	1,06,558.50	6,18,631.50
GENARATOR	.5,55,214.00	t some prove stranger.	12.2.1.1.1.1.1.1.1	5,55,214.00	15%	83,282.10	4,71,931.90
WATER COOLER	2,15,902.00	107.00		2,15,902.00	15%	32,385.30	1,83,516.70
WATER PLANT	6,54,462,00	6 Pres Contra a	The strength and	6,54,462.00	15%	98,169.30	5,56,292.70
BIO TECH LAB	83,211.00	11.00 15%	100 - 1 - 1 - 1 - 1 - 1 - 1 - 1 - 1 - 1	83,211.00	15%	12,481.65	70,729.35
ELECTRONIC LAB EQUIPMENT	01,480.01,04,24,553,00	8,49,960.00	6,91,480.00	1,19,65,993.00	15%	17,43,037.95	1,02,22,955.05
AGRILCULTRAL LAND	14,905.00,	05.00 1, 0.7	The state of the state	14,905.00		1,10,007.00	1,02,22,935.03
BUILDING\$ 11,038.00	3,56,380 (10,93,57,303.00,	21.075,10,638.00	58,56,880.00	12,27,24,821.00	10%	1,79,69,457.15	10,47,55,363.85
LAND IBRAHIMPATNAM	30,72,432.00	20.00		30,72,432.00	10/0	1,10,00,401.10	30,72,432.00
					1		50,72,452.00
	15,46,95,366.00	1,76,06,755.00	1,03,02,232.00	18,26,04,353.00		2,61,54,885.00	15,64,49,468.00

As per our report of even date attached For M. Thirumata Raju & Contact RUMA Charterted Accountant Firm Rog No. 0139255 CA.M. Thrubala Raju Proprietor Membership No: 230625 Place: Ilyderabad

11:02



PRINCIPAL Salige of Ingineering and Technolor (VIII: SHENGUDA-SOI SLO, Ibrahimpatnem(M), R.R.Dist.